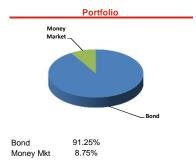


January 2018

FUND FACT SHEET

GreatLink USD Bond Fund



Asset Allocation

80% - 98%

Money Mkt 2% - 20%

Investment Objective

GreatLink USD Bond Fund is an alternative investment product for customers to provide stable return with a low - medium risk level for long term investment. GreatLink USD Bond Fund invests in bonds and money market instruments.

Fund Manager Profile

PT Great Eastern Life Indonesia

PT Great Eastern Life Indonesia (GELI) is a member of Great Eastern Holdings, the largest insurance group in Singapore and Malaysia with total assets of more than S\$ 60 billion and 4 million policyholders. Great Eastern is also the only life insurance company listed in the Singapore Exchange, and the largest life insurer in Southeast Asia in terms of assets and market capitalization.

PT Schroder Investment Management Indonesia

PT Schroder Investment Management Indonesia is a 99% owned subsidiary of Schroders plc headquartered in the United Kingdom and has been operating in Indonesia since 1991.

Major Portfolio				
Government Bond:		Jan-18	Dec-17	Change
ROI 2020 ROI 2026		NAV/Unit	NAV/Unit	(%)
ROI 2021 ROI 2027	Highest NAV	1.1127	1.1101	1 0.23%
ROI 2022	Lowest NAV	1.1041	1.1076	↓ -0.32%

Fixed Deposit:

Bond

Daily Movement in % NAB GreatLink USD Bond Fund vs (30%JPEG ID+70%ADR)* 0.8% • USD Bond Fund •••••• Benchmark (30%JPEGID+70%ADR)³ 0.6% 1.19 0.4% 1.17 1.15 0.2% 1.13 0.0% 1.11 -0.2% 1.09 -0.4% 1 07 1.05 -0.6% 1.03 -0.8% 1.01 -1.0% 0.99 -1.2% 0.97 Jun-17 Oct-17 an-**Investment Performance**

								Since
	1 Mth	3 Mths	6 Mths	YTD	1 year	3 years	5 years	Inception
GreatLink USD Bond Fund	-0.54%	-0.67%	0.42%	-0.54%	2.59%	4.15%	7.13%	10.41%
(30%JPEGID+70%ADR)*	-0.48%	-0.39%	0.95%	-0.48%	4.62%	8.91%	12.94%	15.87%
*JPEGID: JP Morgan EMBI Global Indonesia+ADR: average deposit rate								

Additional Information

Launching Date Fund Currency Custodian Bank Risk Level Fund Size @ 31-Jan-18
--

* not including the custodian fee of 0.2% p.a. from the Investment Fund. In the event that the Company delegates part or all of the management of the Investment Fund to a third party, such third party may impose its own expenses (including among others investment management fee) on the Investment Fund. All such expenses are already taken into account in the Unit Price for this Investment Fund.

Analysis

US Treasury 10-year yield increased from 2.4% to 2.7% during the month, thus spread against IDR government bond has been narrowing. The trend has been affected by positive outlook on US economic growth and expectation of higher inflation. Upward pressure on bond yields is expected to continue this year, as central banks may no longer feel the need to buy assets to stimulate the market due to stable global growth. (source: Schroders)

Disclaimer

This report is a periodic report that contains all the data up to the date as stated at the top. All reviews posted on the above is based on data and information in this report. Various efforts have been made to ensure that the information provided is correct at the time of publication. The PT. Great Eastern Life Indonesia does not fully guarantee that there are no errors in calculation or in writing. This report can not be used as a basis for consideration to buy or sell a security but merely a record of performance based on historical data.

PT Great Eastern Life Indonesia

Menara Karya Lantai 5, Jl. HR. Rasuna Said Blok X-5 Kav. 1-2. Jakarta Selatan 12950 - Indonesia T : (021) 2554 3888 F : (021) 5794 4717 greateastemlife.com/id



Change

(%)

-0.77%

-1.72%

February 2018 **FUND FACT SHEET**

GreatLink USD Bond Fund

Investment Objective

Fund Manager Profile

market capitalization.

Highest NAV

Lowest NAV

bonds and money market instruments.

PT Great Eastern Life Indonesia

PT Schroder Investment Management Indonesia

Feb-18

1.1041

1.0851

NAV/Unit



Asset Allocation

80% - 98% Bond Money Mkt 2% - 20%

Major Portfolio Government Bond: ROI 2019 (Sukuk) ROI 2022 ROI 2020 ROI 2026

ROI 2021

Fixed Deposit:

1.1127 1.1041

GreatLink USD Bond Fund is an alternative investment product for customers to provide stable

return with a low - medium risk level for long term investment. GreatLink USD Bond Fund invests in

PT Great Eastern Life Indonesia (GELI) is a member of Great Eastern Holdings, the largest insurance group in Singapore and Malaysia with total assets of more than S\$ 60 billion and 4 million policyholders. Great Eastern is also the only life insurance company listed in the

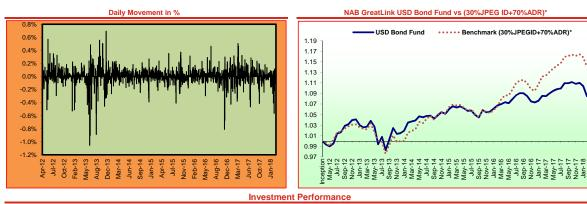
Singapore Exchange, and the largest life insurer in Southeast Asia in terms of assets and

PT Schroder Investment Management Indonesia is a 99% owned subsidiary of Schroders plc

Jan-18

NAV/Unit

headquartered in the United Kingdom and has been operating in Indonesia since 1991.



								Since
	1 Mth	3 Mths	6 Mths	YTD	1 year	3 years	5 years	Inception
GreatLink USD Bond Fund	-1.72%	-2.08%	-2.21%	-2.25%	-0.05%	1.79%	5.77%	8.51%
(30%JPEGID+70%ADR)*	-1.60%	-1.78%	-1.62%	-2.07%	1.62%	6.69%	11.48%	14.02%
*JPEGID: JP Morgan EMBI Global Indonesia+ADR: average deposit rate								

Additional Information

Launching Date Fund Currency Custodian Bank Risk Level Fund Size @ 28-Feb-18	:	US Dollar (USD) Citibank N.A Low - Medium	Dealing/Valuation Day Level Annual Management Charge Price (NAV) per unit (per 28 February 2018)	: :	Daily Stable 0.1% p.a.* 1.0851
--	---	---	--	-----	---

* not including the custodian fee of 0.2% p.a. from the Investment Fund. In the event that the Company delegates part or all of the management of the Investment Fund to a third party, such third party may impose its own expenses (including among others investment management fee) on the Investment Fund. All such expenses are already taken into account in the Unit Price for this Investment Fund.

Analysis

US Treasury yields continued to rise at a robust pace as strong jobs data gave further fuel to growth and inflation expectations. Treasuries were impacted by the volatility spike early in the month, with yields oscillating significantly over the first few days. They rose steadily thereafter, reaching an intra-month high of 2.95%. For the month overall, 10-year yields increased from 2.70% to 2.86%, with similar rises in five and two-year yields. (source: Schroders)

Disclaimer

This report is a periodic report that contains all the data up to the date as stated at the top. All reviews posted on the above is based on data and information in this report. Various efforts have been made to ensure that the information provided is correct at the time of publication. The PT. Great Eastern Life Indonesia does not fully guarantee that there are no errors in calculation or in writing. This report can not be used as a basis for consideration to buy or sell a security but merely a record of performance based on historical data.

PT Great Eastern Life Indonesia

Menara Karya Lantai 5, Jl. HR. Rasuna Said Blok X-5 Kav. 1-2. Jakarta Selatan 12950 - Indonesia T : (021) 2554 3888 F : (021) 5794 4717 greateasternlife.com/id



March 2018

FUND FACT SHEET

GreatLink USD Bond Fund

Portfolio Money Market Bond 87.71% Money Mkt 12.29%

Asset Allocation

Bond 80% - 98% Money Mkt 2% - 20%

Fixed Deposit:

Major Portfolio								
Government Bond:	:							
ROI 2019 (Sukuk)	ROI 2022							
ROI 2020	ROI 2026							
ROI 2021								

Investment Objective

GreatLink USD Bond Fund is an alternative investment product for customers to provide stable return with a low - medium risk level for long term investment. GreatLink USD Bond Fund invests in bonds and money market instruments.

Fund Manager Profile

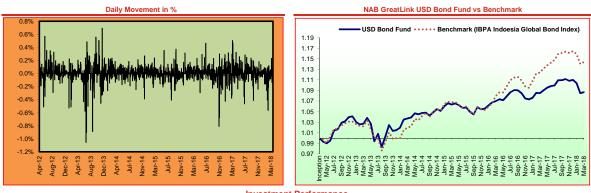
PT Great Eastern Life Indonesia

PT Great Eastern Life Indonesia (GELI) is a member of Great Eastern Holdings, the largest insurance group in Singapore and Malaysia with total assets of more than S\$ 60 billion and 4 million policyholders. Great Eastern is also the only life insurance company listed in the Singapore Exchange, and the largest life insurer in Southeast Asia in terms of assets and market capitalization.

PT Schroder Investment Management Indonesia

PT Schroder Investment Management Indonesia is a 99% owned subsidiary of Schroders plc headquartered in the United Kingdom and has been operating in Indonesia since 1991.





Invest	tment	Pertor	mance

								Since
	1 Mth	3 Mths	6 Mths	YTD	1 year	3 years	5 years	Inception
GreatLink USD Bond Fund	0.17%	-2.09%	-2.04%	-2.09%	0.17%	2.19%	5.81%	8.69%
IBPA Indonesia Global Bond Index*	0.31%	-1.76%	-1.49%	-1.76%	1.78%	7.15%	11.91%	14.38%

*prior to 1 Jan 2017: 30% JPEGID+70% ADR *JPEGID: JP Morgan EMBI Global Indonesia+ADR: average deposit rate

Additional Information

* not including the custodian fee of 0.2% p.a. from the Investment Fund. In the event that the Company delegates part or all of the management of the Investment Fund to a third party, such third party may impose its own expenses (including among others investment management fee) on the Investment Fund. All such expenses are already taken into account in the Unit Price for this Investment Fund.

Analysis

At the current Fed fund rate of 1.75% and with the expectation of 2 more rate hikes, the target Fed fund rate will reach 2.25%, yielding positive real rate of 0.25%. There were negative sentiments globally after President Trump signed a presidential memorandum on import tariffs, creating concern of trade wars between US and China. (source: Schroders)

Disclaimer

This report is a periodic report that contains all the data up to the date as stated at the top. All reviews posted on the above is based on data and information in this report. Various efforts have been made to ensure that the information provided is correct at the time of publication. The PT. Great Eastern Life Indonesia does not fully guarantee that there are no errors in calculation or in writing. This report can not be used as a basis for consideration to buy or sell a security but merely a record of performance based on historical data.

PT Great Eastern Life Indonesia

Menara Karya Lantai 5, Jl. HR. Rasuna Said Blok X-5 Kav. 1-2. Jakarta Selatan 12950 - Indonesia T : (021) 2554 3888 F : (021) 5794 4717 greateasterniife.com/id



April 2018

FUND FACT SHEET

GreatLink USD Bond Fund

Portfolio Marke 92.70% Bond 7.30% Monev Mkt

Asset Allocation

80% - 98% Bond Money Mkt 2% - 20%

Major Portfolio Government Bond: ROI 2019 (Sukuk) ROI 2022 ROI 2020 ROI 2026 ROI 2021

Investment Objective

GreatLink USD Bond Fund is an alternative investment product for customers to provide stable return with a low - medium risk level for long term investment. GreatLink USD Bond Fund invests in bonds and money market instruments.

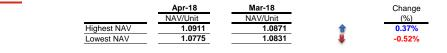
Fund Manager Profile

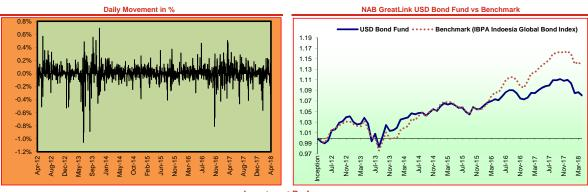
PT Great Eastern Life Indonesia

PT Great Eastern Life Indonesia (GELI) is a member of Great Eastern Holdings, the largest insurance group in Singapore and Malaysia with total assets of more than S\$ 60 billion and 4 million policyholders. Great Eastern is also the only life insurance company listed in the Singapore Exchange, and the largest life insurer in Southeast Asia in terms of assets and market capitalization.

PT Schroder Investment Management Indonesia

PT Schroder Investment Management Indonesia is a 99% owned subsidiary of Schroders plc headquartered in the United Kingdom and has been operating in Indonesia since 1991.





Investment Performance

								Since
	1 Mth	3 Mths	6 Mths	YTD	1 year	3 years	5 years	Inception
GreatLink USD Bond Fund	-0.58%	-2.13%	-2.78%	-2.66%	-0.90%	1.41%	4.06%	8.06%
IBPA Indonesia Global Bond Index*	-0.63%	-1.91%	-2.29%	-2.38%	0.45%	6.41%	10.05%	13.65%

*prior to 1 Jan 2017: 30% JPEGID+70% ADR *JPEGID: JP Morgan EMBI Global Indonesia+ADR: average deposit rate

Additional Information

Launching Date Fund Currency Custodian Bank Risk Level		:	11-Apr-12 US Dollar (USD) Citibank N.A Low - Medium	Dealing/Valuation Day Level Annual Management Charge Price (NAV) per unit	::	Daily Stable 0.1% p.a.* 1.0806
Fund Size @	30-Apr-18	:	USD 0.05 Million	(per 30 April 2018)		

t not including the custodian fee of 0.2% p.a. from the Investment Fund. In the event that the Company delegates part or all of the management of the Investment Fund to a third party, such third party may impose its own expenses (including among others investment management fee) on the Investment Fund. All such expenses are already taken into account in the Unit Price for this Investment Fund.

Analysis

Foreign exchange reserve also declined by 0.9% to USD 124.9 billion, which indicated intervention from Bank Indonesia to help stabilize the currency. USD strengthened against many emerging market currencies, and countries with current account deficit have been more affected by the trend. (source: Schroders)

Disclaimer

This report is a periodic report that contains all the data up to the date as stated at the top. All reviews posted on the above is based on data and information in this report. Various efforts have been made to ensure that the information provided is correct at the time of publication. The PT. Great Eastern Life Indonesia does not fully guarantee that there are no errors in calculation or in writing. This report can not be used as a basis for consideration to buy or sell a security but merely a record of performance based on historical data.

PT Great Eastern Life Indonesia

Menara Karya Lantai 5, Jl. HR. Rasuna Said Blok X-5 Kav. 1-2. Jakarta Selatan 12950 - Indonesia T : (021) 2554 3888 F : (021) 5794 4717 greateasternlife.com/id

Customer Contact Centre T : (021) 2554 3800 (Monday-Friday, 09.00-18.00) F : (021) 5794 4719 SMS : 0812-129-3800 Type *INFO email : wecare-ID@greateasternlife.com

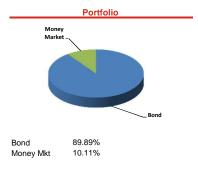
Fixed Deposit:



May 2018

FUND FACT SHEET

GreatLink USD Bond Fund



Asset Allocation

80% - 98% Bond Money Mkt 2% - 20%

Major Portfolio Government Bond: ROI 2022 ROI 2019 (Sukuk) ROI 2020 ROI 2026 ROI 2021

Fixed Deposit:

Investment Objective

GreatLink USD Bond Fund is an alternative investment product for customers to provide stable return with a low - medium risk level for long term investment. GreatLink USD Bond Fund invests in bonds and money market instruments.


Fund Manager Profile

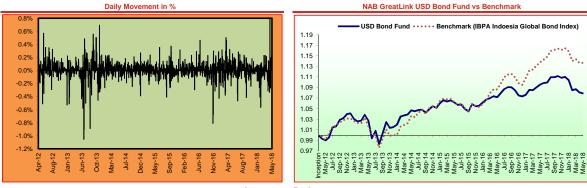
PT Great Eastern Life Indonesia

PT Great Eastern Life Indonesia (GELI) is a member of Great Eastern Holdings, the largest insurance group in Singapore and Malaysia with total assets of more than S\$ 60 billion and 4 million policyholders. Great Eastern is also the only life insurance company listed in the Singapore Exchange, and the largest life insurer in Southeast Asia in terms of assets and market capitalization.

PT Schroder Investment Management Indonesia

PT Schroder Investment Management Indonesia is a 99% owned subsidiary of Schroders plc headquartered in the United Kingdom and has been operating in Indonesia since 1991.





Investment Performanc	6
-----------------------	---

								Since
	1 Mth	3 Mths	6 Mths	YTD	1 year	3 years	5 years	Inception
GreatLink USD Bond Fund	-0.17%	-0.58%	-2.64%	-2.82%	-1.50%	1.58%	5.00%	7.88%
IBPA Indonesia Global Bond Index*	-0.01%	-0.33%	-2.10%	-2.39%	-0.08%	6.91%	11.79%	13.64%

*prior to 1 Jan 2017: 30% JPEGID+70% ADR *JPEGID: JP Morgan EMBI Global Indonesia+ADR: average deposit rate

Additional Information

Launching Date Fund Currency Custodian Bank Risk Level		::	Low - Medium	Dealing/Valuation Day Level Annual Management Charge Price (NAV) per unit	::	Daily Stable 0.1% p.a.* 1.0788
Fund Size @	31-May-18	:	USD 0.05 Million	(per 31 May 2018)		

t not including the custodian fee of 0.2% p.a. from the Investment Fund. In the event that the Company delegates part or all of the management of the Investment Fund to a third party, such third party may impose its own expenses (including among others investment management fee) on the Investment Fund. All such expenses are already taken into account in the Unit Price for this Investment Fund.

Analysis

The market situation prompted the central bank to raise policy rate twice in May, bringing the 7-Day Reverse Repo rate to 4.75%. During the first hike, the central bank stated that it was a part of its policy mix to maintain macroeconomic stability amid rising external uncertainty and lower global liquidity. For the second hike, the reason was more due to exchange rate pressure amid external factors, especially on US economy dynamics.(source: Schroders)

Disclaimer

This report is a periodic report that contains all the data up to the date as stated at the top. All reviews posted on the above is based on data and information in this report. Various efforts have been made to ensure that the information provided is correct at the time of publication. The PT. Great Eastern Life Indonesia does not fully guarantee that there are no errors in calculation or in writing. This report can not be used as a basis for consideration to buy or sell a security but merely a record of performance based on historical data.

PT Great Eastern Life Indonesia

Menara Karya Lantai 5, Jl. HR. Rasuna Said Blok X-5 Kav. 1-2. Jakarta Selatan 12950 - Indonesia T : (021) 2554 3888 F : (021) 5794 4717 greateasternlife.com/id



Change

(%)

June 2018 **FUND FACT SHEET**

GreatLink USD Bond Fund is an alternative investment product for customers to provide stable

return with a low - medium risk level for long term investment. GreatLink USD Bond Fund invests

PT Great Eastern Life Indonesia (GELI) is a member of Great Eastern Holdings, the largest insurance group in Singapore and Malaysia with total assets of more than S\$ 60 billion and 4 million policyholders. Great Eastern is also the only life insurance company listed in the

Singapore Exchange, and the largest life insurer in Southeast Asia in terms of assets and

PT Schroder Investment Management Indonesia is a 99% owned subsidiary of Schroders plc

May-18

NAV/Unit

1.0797

headquartered in the United Kingdom and has been operating in Indonesia since 1991.

GreatLink USD Bond Fund



Money Mkt 2% - 20%

Fixed Deposit:

0.8%

0.6%

0.4%

0.2%

Major Portfolio Government Bond: POI 2010 (Sukuk) POI 2022

1012022
ROI 2026

Jun-18 NAV/Unit 1.0765 Highest NAV

Investment Objective

Fund Manager Profile

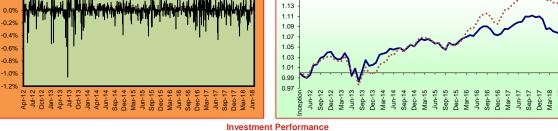
market capitalization.

in bonds and money market instruments.

PT Great Eastern Life Indonesia

Lowest NAV 1.0736 1.0680 0.52% NAB GreatLink USD Bond Fund vs Benchmark Daily Movement in % USD Bond Fund ••••••Benchmark (IBPA Indoesia Global Bond Index) 1.19 1.17

PT Schroder Investment Management Indonesia



1.15

|--|

								Since
	1 Mth	3 Mths	6 Mths	YTD	1 year	3 years	5 years	Inception
GreatLink USD Bond Fund	-0.35%	-1.09%	-3.16%	-3.16%	-2.13%	1.70%	8.16%	7.50%
IBPA Indonesia Global Bond Index*	-0.23%	-0.87%	-2.61%	-2.61%	-0.77%	7.23%	13.36%	13.38%
*prior to 1 Jan 2017: 30% JPEGID+70% ADR								

*JPEGID: JP Morgan EMBI Global Indonesia+ADR: average deposit rate

		Additional Information			
Launching Date Fund Currency Custodian Bank Risk Level Fund Size @ 30-Jun-18	: : : : : : : : : : : : : : : : : : : :	11-Apr-12 US Dollar (USD) Citibank N.A Low - Medium USD 0.05 Million	Dealing/Valuation Day Level Annual Management Charge Price (NAV) per unit (per 30 June 2018)	::	Daily Stable 0.1% p.a.* 1.0750

* not including the custodian fee of 0.2% p.a. from the Investment Fund. In the event that the Company delegates part or all of the management of the Investment Fund to a third party, such third party may impose its own expenses (including among others investment management fee) on the Investment Fund. All such expenses are already taken into account in the Unit Price for this Investment Fund.

Analysis

ressures in emerging market remained, which was affected by continuing trade tension between US and its trade partners. This led to foreign outflow, as shown in the IDR 3.64tn decrease of foreign ownership in government bond, representing 37.79% of total bond outstanding down from to 38.15% in May. Rupiah also continued to be under pressure, and depreciated by 3.1% to IDR14,330/USD during the month. (source: Schroders)

Disclaimer

This report is a periodic report that contains all the data up to the date as stated at the top. All reviews posted on the above is based on data and information in this report. Various efforts have been made to ensure that the information provided is correct at the time of publication. The PT. Great Eastern Life Indonesia does not fully guarantee that there are no errors in calculation or in writing. This report can not be used as a basis for consideration to buy or sell a security but merely a record of performance based on historical data.

PT Great Eastern Life Indonesia

Menara Karya Lantai 5, Jl. HR. Rasuna Said Blok X-5 Kav. 1-2. Jakarta Selatan 12950 - Indonesia T : (021) 2554 3888 F : (021) 5794 4717 greateasternlife.com/id

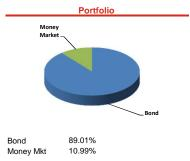


•...•

July 2018

FUND FACT SHEET

GreatLink USD Bond Fund



Asset Allocation

80% - 98% Bond Money Mkt 2% - 20%

Major Portfolio Government Bond: ROI 2022 ROI 2019 (Sukuk) ROI 2020 ROI 2026

ROI 2021

Fixed Deposit:

Investment Objective

GreatLink USD Bond Fund is an alternative investment product for customers to provide stable return with a low - medium risk level for long term investment. GreatLink USD Bond Fund invests in bonds and money market instruments.


Fund Manager Profile

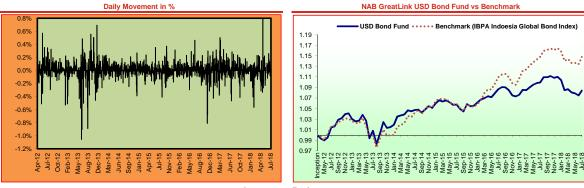
PT Great Eastern Life Indonesia

PT Great Eastern Life Indonesia (GELI) is a member of Great Eastern Holdings, the largest insurance group in Singapore and Malaysia with total assets of more than S\$ 60 billion and 4 million policyholders. Great Eastern is also the only life insurance company listed in the Singapore Exchange, and the largest life insurer in Southeast Asia in terms of assets and market capitalization.

PT Schroder Investment Management Indonesia

PT Schroder Investment Management Indonesia is a 99% owned subsidiary of Schroders plc headquartered in the United Kingdom and has been operating in Indonesia since 1991.





Investment Performance	
------------------------	--

								Since
	1 Mth	3 Mths	6 Mths	YTD	1 year	3 years	5 years	Inception
GreatLink USD Bond Fund	0.86%	0.33%	-1.80%	-2.33%	-1.39%	2.50%	7.54%	8.42%
IBPA Indonesia Global Bond Index*	1.28%	1.04%	-0.90%	-1.37%	0.04%	8.38%	14.93%	14.83%

*prior to 1 Jan 2017: 30% JPEGID+70% ADR *JPEGID: JP Morgan EMBI Global Indonesia+ADR: average deposit rate

Additional Information

Launching Date Fund Currency Custodian Bank Risk Level		: : :	11-Apr-12 US Dollar (USD) Citibank N.A Low - Medium	Dealing/Valuation Day Level Annual Management Charge Price (NAV) per unit	::	Daily Stable 0.1% p.a.* 1.0842
Fund Size @	31-Jul-18	:	USD 0.05 Million	(per 31 July 2018)		

not including the custodian fee of 0.2% p.a. from the Investment Fund. In the event that the Company delegates part or all of the management of the Investment Fund to a third party, such third party may impose its own expenses (including among others investment management fee) on the Investment Fund. All such expenses are already taken into account in the Unit Price for this Investment Fund.

Analysis

Globally, investors still pay attention to US interest rate direction. The FOMC upgraded its assessment of the rate of economic activity from solid to strong, as domestic demand showed strong pace in the second quarter. On the other hand, President Trump made a comment that he was not thrilled with the interest rate hikes. Meanwhile, trade tensions between US and China continued with additional tariffs being imposed on each other's imported goods. (source: Schroders)

Disclaime

This report is a periodic report that contains all the data up to the date as stated at the top. All reviews posted on the above is based on data and information in this report. Various efforts have been made to ensure that the information provided is correct at the time of publication. The PT. Great Eastern Life Indonesia does not fully guarantee that there are no errors in calculation or in writing. This report can not be used as a basis for consideration to buy or sell a security but merely a record of performance based on historical data.

PT Great Eastern Life Indonesia

Menara Karya Lantai 5, Jl. HR. Rasuna Said Blok X-5 Kav. 1-2. Jakarta Selatan 12950 - Indonesia T : (021) 2554 3888 F : (021) 5794 4717 greateasternlife.com/id

Customer Contact Centre



August 2018

FUND FACT SHEET

GreatLink USD Bond Fund

Investment Objective GreatLink USD Bond Fund is an alternative investment product for customers to provide stable



Asset Allocation

16.93%

80% - 98%

Money Mkt 2% - 20%

Fixed Deposit:

Money Mkt

Bond

Portfolio

return with a low - medium risk level for long term investment. GreatLink USD Bond Fund invests in bonds and money market instruments.

PT Great Eastern Life Indonesia

Fund Manager Profile

PT Great Eastern Life Indonesia (GELI) is a member of Great Eastern Holdings, the largest insurance group in Singapore and Malaysia with total assets of more than S\$ 60 billion and 4 million policyholders. Great Eastern is also the only life insurance company listed in the Singapore Exchange, and the largest life insurer in Southeast Asia in terms of assets and market capitalization.

PT Schroder Investment Management Indonesia

PT Schroder Investment Management Indonesia is a 99% owned subsidiary of Schroders plc headquartered in the United Kingdom and has been operating in Indonesia since 1991.

Ма	jor Portfolio					
Government Bond:		-	Aug-18	Jul-18		Change
ROI 2019 (Sukuk)	ROI 2022		NAV/Unit	NAV/Unit		(%)
ROI 2020	ROI 2026	Highest NAV	1.0865	1.0849		0.15%
ROI 2021		Lowest NAV	1.0823	1.0753		0.65%
					-	

NAB GreatLink USD Bond Fund vs Benchmark **Daily Movement in %** 0.8% USD Bond Fund Benchmark (IBPA Indoesia Global Bond Index) 0.6% 1.19 0.4% 1.17 1.15 0.2% 1.13 0.0% 1.11 -0.2% 1.09 -0.4% 1.07 1.05 -0.6% 1.03 -0.89 1.01 -1.0% 0.99 -1.2% 0.97 18887777777196666671555555555777777777777 Jun-16 Aug-16 Nov-16 Feb-17 Jul-17 Jul-17 Oct-17 Mar-18 May-18 Aug-18

Investment Performance

								Since
GreatLink USD Bond Fund 0.16% 0.66% 0.07% -2.18% -2.14% 3.46% 10.47% 8.59%		<u>1 Mth</u> 3	3 Mths 6 Mths	YTD	1 year	3 years	5 years	Inception
	GreatLink USD Bond Fund	0.16%	0.66% 0.07%	-2.18%	-2.14%	3.46%	10.47%	8.59%
IBPA Indonesia Global Bond Index* 0.26% 1.31% 0.98% -1.11% -0.66% 9.59% 17.99% 15.13%	IBPA Indonesia Global Bond Index*	0.26%	1.31% 0.98%	-1.11%	-0.66%	9.59%	17.99%	15.13%

*prior to 1 Jan 2017: 30% JPEGID+70% ADR *JPEGID: JP Morgan EMBI Global Indonesia+ADR: average deposit rate

Additional Information

Launching Date Fund Currency Custodian Bank Risk Level		: : : : :	11-Apr-12 US Dollar (USD) Citibank N.A Low - Medium	Dealing/Valuation Day Level Annual Management Charge Price (NAV) per unit	::	Daily Stable 0.1% p.a.* 1.0859
Fund Size @	31-8-2018	:	USD 0.05 Million	(per 31 August 2018)		

t not including the custodian fee of 0.2% p.a. from the Investment Fund. In the event that the Company delegates part or all of the management of the Investment Fund to a third party, such third party may impose its own expenses (including among others investment management fee) on the Investment Fund. All such expenses are already taken into account in the Unit Price for this Investment Fund.

Analysis

Global trade concerns still contributed to emerging markets volatility. President Trump threatened tariffs on a further USD 200 billion of Chinese imports, with China likely to respond by using regulations against US companies in the country. If the trade wars escalate, it may lead to higher inflation with slower growth, causing a more stagflationary environment. (source: Schroders)

Disclaime

This report is a periodic report that contains all the data up to the date as stated at the top. All reviews posted on the above is based on data and information in this report. Various efforts have been made to ensure that the information provided is correct at the time of publication. The PT. Great Eastern Life Indonesia does not fully guarantee that there are no errors in calculation or in writing. This report can not be used as a basis for consideration to buy or sell a security but merely a record of performance based on historical data.

PT Great Eastern Life Indonesia

Menara Karva Lantai 5, Jl. HR. Rasuna Said Blok X-5 Kav, 1-2, Jakarta Selatan 12950 - Indonesia T : (021) 2554 3888 F : (021) 5794 4717 greateasternlife.com/id

Customer Contact Centre

T : (021) 2554 3800 (Monday-Friday, 09.00-18.00) F : (021) 5794 4719 SMS : 0812-129-3800 Type *INFO

email : wecare-ID@greateasternlife.com



September 2018

FUND FACT SHEET

GreatLink USD Bond Fund

Investment Objective

bonds and money market instruments.

PT Great Eastern Life Indonesia

PT Schroder Investment Management Indonesia

Sep-18

1.0836

NAV/Unit

Fund Manager Profile

market capitalization.

Highest NAV

Lowest NAV



Asset Allocation

80% - 98% Bond Money Mkt 2% - 20%

Major Portfolio Government Bond: ROI 2019 (Sukuk) ROI 2022

ROI 2020 ROI 2026 ROI 2021

Fixed Deposit:

NAV/Unit 1.0865 1.0774 1.0823

Aug-18

GreatLink USD Bond Fund is an alternative investment product for customers to provide stable

return with a low - medium risk level for long term investment. GreatLink USD Bond Fund invests in

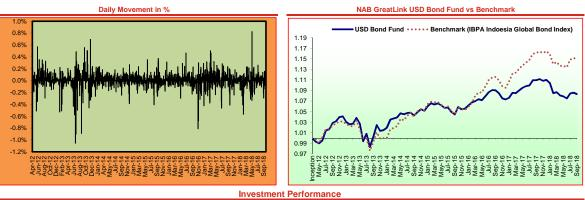
PT Great Eastern Life Indonesia (GELI) is a member of Great Eastern Holdings, the largest insurance group in Singapore and Malaysia with total assets of more than S\$ 60 billion and 4 million policyholders. Great Eastern is also the only life insurance company listed in the

Singapore Exchange, and the largest life insurer in Southeast Asia in terms of assets and

PT Schroder Investment Management Indonesia is a 99% owned subsidiary of Schroders plc

headquartered in the United Kingdom and has been operating in Indonesia since 1991.

Change (%) -0.27% -0.45%



								Since
	1 Mth	3 Mths	6 Mths	YTD	1 year	3 years	5 years	Inception
GreatLink USD Bond Fund	-0.26%	0.75%	-0.35%	-2.43%	-2.38%	3.67%	7.98%	8.31%
IBPA Indonesia Global Bond Index*	-0.20%	1.35%	0.47%	-1.30%	-1.03%	9.93%	15.75%	14.90%

*prior to 1 Jan 2017: 30% JPEGID+70% ADR *JPEGID: JP Morgan EMBI Global Indonesia+ADR: average deposit rate

Additional Information

not including the custodian fee of 0.2% p.a. from the Investment Fund. In the event that the Company delegates part or all of the management of the Investment Fund to a third party, such third party may impose its own expenses (including among others investment management fee) on the Investment Fund. All such expenses are already taken into account in the Unit Price for this Investment Fund.

Analysis

On the global market, the Fed increased its key interest rate by 25 bps to a range of 2% to 2.25%, being the third hike this year. It signalled one more hike in 2018, by removing the description of monetary policy stance as accommodative. Furthermore, it expects that further gradual increases will be consistent with sustained expansion of US economic activity, strong labour market conditions, and inflation objective of 2% in the medium term. (source: Schroders)

Disclaime

This report is a periodic report that contains all the data up to the date as stated at the top. All reviews posted on the above is based on data and information in this report. Various efforts have been made to ensure that the information provided is correct at the time of publication. The PT. Great Eastern Life Indonesia does not fully guarantee that there are no errors in calculation or in writing. This report can not be used as a basis for consideration to buy or sell a security but merely a record of performance based on historical data.

PT Great Eastern Life Indonesia

Menara Karva Lantai 5, Jl. HR. Rasuna Said Blok X-5 Kav, 1-2, Jakarta Selatan 12950 - Indonesia T : (021) 2554 3888 F : (021) 5794 4717 greateasternlife.com/id

Customer Contact Centre

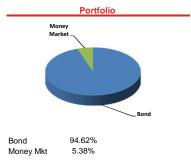
T : (021) 2554 3800 (Monday-Friday, 09.00-18.00) F : (021) 5794 4719 SMS : 0812-129-3800 Type *INFO

email : wecare-ID@greateasternlife.com



October 2018 **FUND FACT SHEET**

GreatLink USD Bond Fund



Asset Allocation

80% - 98% Bond Money Mkt 2% - 20%

	Major Portfolio					
Government Bo	nd:					
ROI 2023	ROI 2022					
ROI 2020	ROI 2026					
ROI 2021						

Investment Objective

GreatLink USD Bond Fund is an alternative investment product for customers to provide stable return with a low - medium risk level for long term investment. GreatLink USD Bond Fund invests in bonds and money market instruments.

Fund Manager Profile

PT Great Eastern Life Indonesia

PT Great Eastern Life Indonesia (GELI) is a member of Great Eastern Holdings, the largest insurance group in Singapore and Malaysia with total assets of more than S\$ 60 billion and 4 million policyholders. Great Eastern is also the only life insurance company listed in the Singapore Exchange, and the largest life insurer in Southeast Asia in terms of assets and market capitalization.

PT Schroder Investment Management Indonesia

PT Schroder Investment Management Indonesia is a 99% owned subsidiary of Schroders plc headquartered in the United Kingdom and has been operating in Indonesia since 1991.

	Oct-18	Sep-18		Change
	NAV/Unit	NAV/Unit		(%)
Highest N	AV 1.0830	1.0836	4	-0.06%
Lowest N/	AV 1.0712	1.0774		-0.58%

Fixed Deposit:

Daily Movement in % NAB GreatLink USD Bond Fund vs Benchmark USD Bond Fund Benchmark (IBPA Indoesia Global Bond Index) 0.8% 1.19 0.6% 1.17 0.4% 1.15 . . i 0.2% 1.13 0.0% 1.11 1.09 -0.2% 1.07 -0.4% 1.05 -0.6% 1.03 -0.8% 1.01 -1.0% 0.99 -1.2% 0.97 455 -yord Aughan - Anghan - Angh May

Investment	Perf	orman	се
------------	------	-------	----

								Since
	1 Mth	3 Mths	6 Mths	YTD	1 year	3 years	5 years	Inception
GreatLink USD Bond Fund	-1.03%	-1.13%	-0.81%	-3.44%	-3.56%	1.27%	4.61%	7.19%
IBPA Indonesia Global Bond Index*	-1.32%	-1.25%	-0.23%	-2.60%	-2.52%	7.10%	12.24%	13.38%

*prior to 1 Jan 2017: 30% JPEGID+70% ADR *JPEGID: JP Morgan EMBI Global Indonesia+ADR: average deposit rate

Additional Information

Launching Date Fund Currency Custodian Bank Risk Level		::	Low - Medium	Dealing/Valuation Day Level Annual Management Charge Price (NAV) per unit	:	Daily Stable 0.1% p.a.* 1.0719
Fund Size @	31-10-2018	:	USD 0.04 Million	(per 31 October 2018)		

t not including the custodian fee of 0.2% p.a. from the Investment Fund. In the event that the Company delegates part or all of the management of the Investment Fund to a third party, such third party may impose its own expenses (including among others investment management fee) on the Investment Fund. All such expenses are already taken into account in the Unit Price for this Investment Fund.

Analysis

Emerging market currencies were under pressure in general, affected by negative global sentiments. IMF cut the global growth forecast from 3.9% to 3.7% for both this year and next year, with US-China trade war as a major factor. (source: Schroders)

This report is a periodic report that contains all the data up to the date as stated at the top. All reviews posted on the above is based on data and information in this report. Various efforts have been made to ensure that the information provided is correct at the time of publication. The PT. Great Eastern Life Indonesia does not fully guarantee that there are no errors in calculation or in writing. This report can not be used as a basis for consideration to buy or sell a security but merely a record of performance based on historical data.

PT Great Eastern Life Indonesia

Menara Karya Lantai 5, Jl. HR. Rasuna Said Blok X-5 Kav. 1-2. Jakarta Selatan 12950 - Indonesia T : (021) 2554 3888 F : (021) 5794 4717 greateasternlife.com/id

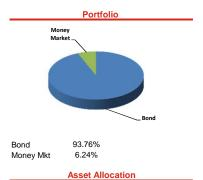
Disclaimer



November 2018

GreatLink USD Bond Fund





80% - 98%

Money Mkt 2% - 20%

Investment Objective

GreatLink USD Bond Fund is an alternative investment product for customers to provide stable return with a low - medium risk level for long term investment. GreatLink USD Bond Fund invests in bonds and money market instruments.

Fund Manager Profile

PT Great Eastern Life Indonesia

PT Great Eastern Life Indonesia (GELI) is a member of Great Eastern Holdings, the largest insurance group in Singapore and Malaysia with total assets of more than S\$ 60 billion and 4 million policyholders. Great Eastern is also the only life insurance company listed in the Singapore Exchange, and the largest life insurer in Southeast Asia in terms of assets and market capitalization.

PT Schroder Investment Management Indonesia

PT Schroder Investment Management Indonesia is a 99% owned subsidiary of Schroders plc headquartered in the United Kingdom and has been operating in Indonesia since 1991.

	Major Portfolio	_				
Government Bo	nd:	-	Nov-18	Oct-18		Change
ROI 2023	ROI 2022		NAV/Unit	NAV/Unit		(%)
ROI 2020	ROI 2026	Highest NAV	1.0769	1.0830		-0.56%
ROI 2021		Lowest NAV	1.0713	1.0712	•	0.01%

Fixed Deposit:

Bond

Daily Movement in % NAB GreatLink USD Bond Fund vs Benchmark USD Bond Fund Benchmark (IBPA Indoesia Global Bond Index) 0.8% 1.19 0.6% 1.17 0.4% 1.15 0.2% 1.13 0.0% 1.11 1.09 -0.2% 1.07 -0.4% 1.05 -0.6% 1.03 -0.8% 1.01 -1.0% 0.99 -1.2% 0.97 Jun-14 Sep-14 Mar-15 Jun-15 Sep-15 Dec-15 Mar-16 Dec-16 Mar-17 Jun-17 Sep-18 Sep-18 Sep-18 Sep-18 12 13 Augher And Anger And Anger And Anger Ang Sep-Dec-Mar-Jun-Sep-Dec-Marġ



								Since
	1 Mth	3 Mths	6 Mths	YTD	1 year	3 years	5 years	Inception
GreatLink USD Bond Fund	0.47%	-0.83%	-0.18%	-2.99%	-2.82%	2.12%	6.26%	7.69%
IBPA Indonesia Global Bond Index*	0.78%	-0.74%	0.56%	-1.84%	-1.55%	8.32%	14.44%	14.27%
*prior to 1 Jan 2017: 30% JPEGID+70% ADR								

*JPEGID: JP Morgan EMBI Global Indonesia+ADR: average deposit rate

Additional Information

Launching Date Fund Currency Custodian Bank Risk Level		:	11-Apr-12 US Dollar (USD) Citibank N.A Low - Medium	Dealing/Valuation Day Level Annual Management Charge Price (NAV) per unit	:	Daily Stable 0.1% p.a.* 1.0769
Fund Size @	30-11-2018	:	USD 0.04 Million	(per 30 November 2018)		
	30-11-2018	:		· /·	:	1.0769

t not including the custodian fee of 0.2% p.a. from the Investment Fund. In the event that the Company delegates part or all of the management of the Investment Fund to a third party, such third party may impose its own expenses (including among others investment management fee) on the Investment Fund. All such expenses are already taken into account in the Unit Price for this Investment Fund.

Analysis

The positive trend in the bond market was in line with US Treasury yield movement. Federal Reserve Chairman Powell struck a more dovish tone than he did in October, suggesting additional interest rate hikes may be limited. As a result, markets priced less aggressive hikes in 2019. (source: Schroders)

Disclaimer

This report is a periodic report that contains all the data up to the date as stated at the top. All reviews posted on the above is based on data and information in this report. Various efforts have been made to ensure that the information provided is correct at the time of publication. The PT. Great Eastern Life Indonesia does not fully guarantee that there are no errors in calculation or in writing. This report can not be used as a basis for consideration to buy or sell a security but merely a record of performance based on historical data.

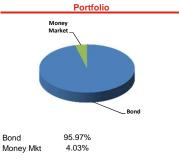
PT Great Eastern Life Indonesia

Menara Karya Lantai 5, Jl. HR. Rasuna Said Blok X-5 Kav. 1-2. Jakarta Selatan 12950 - Indonesia T : (021) 2554 3888 F : (021) 5794 4717 greateasternlife.com/id



December 2018 **FUND FACT SHEET**

GreatLink USD Bond Fund



Asset Allocation

80% - 98% Bond Money Mkt 2% - 20%

Major Portfolio						
Government Bo	nd:					
ROI 2023	ROI 2022					
ROI 2020	ROI 2026					
ROI 2021						

Investment Objective

GreatLink USD Bond Fund is an alternative investment product for customers to provide stable return with a low - medium risk level for long term investment. GreatLink USD Bond Fund invests in bonds and money market instruments.

Fund Manager Profile

PT Great Eastern Life Indonesia

PT Great Eastern Life Indonesia (GELI) is a member of Great Eastern Holdings, the largest insurance group in Singapore and Malaysia with total assets of more than S\$ 60 billion and 4 $\,$ million policyholders. Great Eastern is also the only life insurance company listed in the Singapore Exchange, and the largest life insurer in Southeast Asia in terms of assets and market capitalization.

PT Schroder Investment Management Indonesia

PT Schroder Investment Management Indonesia is a 99% owned subsidiary of Schroders plc headquartered in the United Kingdom and has been operating in Indonesia since 1991.

	Dec-18	Nov-18	Change
	NAV/Unit	NAV/Unit	(%)
Highest NAV	1.0854	1.0769	0.79%
Lowest NAV	1.0777	1.0713	0.60%

Fixed Deposit:

Daily Movement in % NAB GreatLink USD Bond Fund vs Benchmark USD Bond Fund Benchmark (IBPA Indoesia Global Bond Index) 0.8% 1.19 0.6% 1.17 0.4% 1.15 ٠. 0.2% 1.13 0.0% 1.11 1.09 -0.2% 1.07 -0.4% 1.05 -0.6% 1.03 -0.8% 1.01 -1.0% 0.99 -1.2% 0.97 Jun-14 Sep-14 Mar-15 Jun-15 Sep-15 Sep-15 Sep-16 Sep-16 Sep-16 Mar-17 Jun-17 Sep-17 Sep-17 Sep-13 Sep-14 Sep-14 Sep-17 Sep-17 Sep-14 2 12 13 Aughan Au Sep-Dec-Mar-Jun-Sep-Dec-Marġ

Investment Performance

								Since	
	1 Mth	3 Mths	6 Mths	YTD	1 year	3 years	5 years	Inception	
GreatLink USD Bond Fund	0.67%	0.09%	0.85%	-2.34%	-2.34%	2.71%	6.80%	8.41%	
IBPA Indonesia Global Bond Index*	1.21%	0.66%	2.01%	-0.65%	-0.65%	9.85%	15.72%	15.65%	

*prior to 1 Jan 2017: 30% JPEGID+70% ADR *JPEGID: JP Morgan EMBI Global Indonesia+ADR: average deposit rate

Additional Information

Launching Date Fund Currency Custodian Bank Risk Level Fund Size @ 28-12-2018	: : : : : : : : : : : : : : : : : : : :	11-Apr-12 US Dollar (USD) Citibank N.A Low - Medium USD 0.04 Million	Dealing/Valuation Day Level Annual Management Charge Price (NAV) per unit (per 28 December 2018)	: : :	Daily Stable 0.1% p.a.* 1.0841
---	---	--	--	-------------	---

t not including the custodian fee of 0.2% p.a. from the Investment Fund. In the event that the Company delegates part or all of the management of the Investment Fund to a third party, such third party may impose its own expenses (including among others investment management fee) on the Investment Fund. All such expenses are already taken into account in the Unit Price for this Investment Fund.

Analysis

The Fed increased its target range for benchmark interest rate by 25 bps to 2.25-2.5%. In its statement, it pointed to a labour market that has continued to strengthen and economic activity that is rising at a strong rate. However, the Fed only signalled two hikes for 2019. Markets also expected fewer hikes going forward, indicated by inverted Treasury yield curve in December, which provided expectation on economic growth and possible recession. (source: Schroders) Disclaime

This report is a periodic report that contains all the data up to the date as stated at the top. All reviews posted on the above is based on data and information in this report. Various efforts have been made to ensure that the information provided is correct at the time of publication. The PT. Great Eastern Life Indonesia does not fully guarantee that there are no errors in calculation or in writing. This report can not be used as a basis for consideration to buy or sell a security but merely a record of performance based on historical data.

PT Great Eastern Life Indonesia

Menara Karya Lantai 5, Jl. HR. Rasuna Said Blok X-5 Kav. 1-2. Jakarta Selatan 12950 - Indonesia T : (021) 2554 3888 F : (021) 5794 4717 greateasternlife.com/id

Customer Contact Centre T : (021) 2554 3800 (Monday-Friday, 09.00-18.00) F : (021) 5794 4719 SMS : 0812-129-3800 Type *INFO

email : wecare-ID@greateasternlife.com